

JOB NAME: _____ TYPE:

- PART #:
- NOTES:

PVTS-LKFS

Lumen and Kelvin Field Selectable Vapor Tight Slim

STANDARD



FEATURES

- Field selectable 3500k (warm/neutral white), 4000k (neutral white), and 5000k (cool white) color temperatures.*
- Long-life LEDs provide 187,000 hours of operation with at least 70% of initial lumen output (L₇₀), and 57,000 hours with at least 90% of initial lumen output (L₉₀).^{**}
- LED chromaticity based on < 5-step ANSI quadrangles.
- LED color maintenance < 0.002 chromaticity shift (Δu'v') over the initial 6,000 hours of operation.
- Selectable lumen outputs range from 5,000, 6,000 to 7,000 nominal lumens and uses 40, 45, to 50 nominal watts.*
- Universal 120-277 AC voltage (50-60Hz) is standard.
- 0-10vdc dimming is standard.
- Power factor > 0.90.
- Total harmonic distortion < 20%.
- Color rendering index > 80.
- Polycarbonate housing and lens.
- Stainless steel lens clips.
- Stainless steel mounting brackets and v-hooks included.
- Easy installation in new construction or retrofit applications.
- * Contact factory for other color temperatures and lumen packages. ** L70 hours are IES TM-21-11 calculated hours.

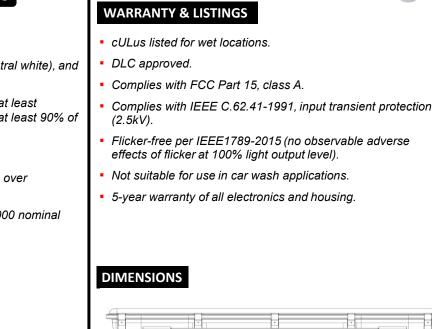
ORDERING INFORMATION

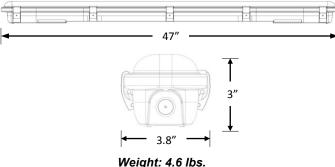
Example: PVTS-7L-LKFS-ODS-EM13 **Internally Installed** Nominal Select **Occupancy Sensor**¹² Series Lumen Output **Emergency Drivers** ³ **PVTS** 7,000 nominal LKFS ODS Microwave sensor **EM10** 1441 lumens 7L lumens Blank No occupancy sensor EM13 1768 lumens Blank No emergency driver

¹Contact factory for other sensors.

² ODS = microwave technology – features include on/off, step-dimming, and daylight threshold. Default sensor settings: detection area = 100%, hold time = 5 seconds, stand-by period = 0 seconds, stand-by dimming level = 10%, daylight threshold = disabled.

³ See emergency driver compatibility list (page 2).







JOB NAME:	
TYPE:	
PART #:	
NOTES:	
-	

COMPATIBLE EMERGENCY DRIVERS*

Emergency Driver Part Number	EM10		EM13		Durations	
Model	Watts	EM Lumens	Watts	EM Lumens	Runtime	
PVTS-7L-LKFS	10.6	1441	13	1768	90 MINS.	

* Suitable for ambient temperatures above 10°C (50°F).

COMPATIBLE EMERGENCY DRIVERS INTERNALLY INSTALLED 12

Model	Emergency Options
PVTS-7L-LKFS	EM10 EM13

¹Suitable for ambient temperatures above 10°C (50°F). ² For list of remote mountable emergency drivers, see

ACCESSORIES.

ACCESSORIES (Order Separately)

Remote Mount Emergency Drivers*

BLEM-CP-5C	=	Emergency driver - EM5		
BLEM-CP-10C	=	Emergency driver - EM10		
BLEM-CP-13C	=	Emergency driver - EM13		
* Suitable for ambient temperatures above 10°C (50°F).				

2023-06-27

COMPATIBLE DIMMERS & CONTROLS

Manufacturer	Model Number	Dimming Range	Load Switching Capacity	
Best Lighting	DWS-010V-T	10%-100%	600W	
Best Lighting	DWS-010V-D	10%-100%	600W	
Leviton	IP710-LFZ	10%-100%	1200W	
Lutron	DVSTV	10%-100%	450W	



JOB NAME: _____

PART #: _____

NOTES:

TYPE: _____

ELECTRICAL DATA

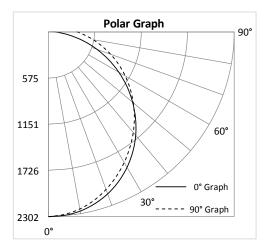
		Low Lumens		Mid Lumens			High Lumens			
Series	Measurements	3500K	4000K	5000K	3500K	4000K	5000K	3500K	4000K	5000K
	Lumens	5157	5303	5181	6009	6198	6034	7295	7611	7381
	Watts	37	36	37	44	43	44	53	51	53
PVTS-LKFS	Efficacy	138	146	139	135	144	136	138	149	140
PVIS-LKFS		120V = 0.31A	120V = 0.30A	120V = 0.31A	120V = 0.37A	120V = 0.36A	120V= 0.37A	120V = 0.44A	120V = 0.43A	120V = 0.44A
	Input Current (A)	240V = 0.15A	240V = 0.15A	240V = 0.15A	240V = 0.18A	240V = 0.18A	240V= 0.18A	240V = 0.22A	240V = 0.21A	240V = 0.22A
		277V = 0.13A	277V = 0.13A	277V = 0.13A	277V = 0.16A	277V = 0.16A	277V = 0.16A	277V = 0.19A	277V = 0.18A	277V = 0.19A

PHOTOMETRIC DATA

PVTS-7L-LKFS

Luminaire Data					
Description	4' Vapor Tight Slim 7L 5K - LKFS				
Total Lumens	7,382				
Input Wattage	53				
Efficacy (Im/W)	140				
Spacing Criterion (0-180°)	1.26				
Spacing Criterion (90-270°)	1.24				

Zonal Lumen Summary					
Zone	Lumens	%Fixt			
0-20°	838	11.4%			
0-30°	1,772	24.0%			
0-40°	2,893	39.2%			
20-50°	3,222	43.7%			
40-70°	3,142	42.6%			
0-60°	5,146	69.7%			
0-80°	6,657 90.2%				
0-90°	7,010	95.0%			
90-180°	372	5.0%			
0-180°	7,382	100.0%			



2023-06-27